

IM SERIES

APP-027

## **Human Food Products**











# **Application notes**

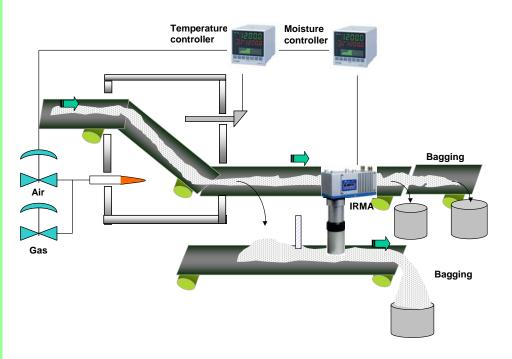
## Moisture in wheat flour / milk powder

Wheat flour requires to be observed under a subtle and accurate moisture control, because powdery wheat flour is easy to be transformed into a sticky dough with excess moisture.

CHINO's IM series can measure from 5 to 15% moisture( ±0.2% accuracy) in the flour during the last process before packed into bags. It can maintain a steady quality of the flour and also cut production cost of its drying process. And to prevent flour from over-dried, IM series can apply cascade control, a combination of feedback system. The signals from moisture gauge can be used to control temperature of the drier.

Flour has high reflecting characteristic on any particular Infrared wavelength. Because of this reason, the Fiber type IM Series can be applied to the system.

IM Series is equipped w/ 4-20mA Analog output which can be easily incorporated with existing process control systems.



| Products / Location | Parameter | Range    |
|---------------------|-----------|----------|
| Flour               | Moisture  | 5 to 15% |
| Milk powder         | Moisture  | 0 to 10% |
|                     |           |          |
|                     |           |          |

### Recommended model / Item

\* General moisture unit

Model: IRMA1100S Qty:1

\* Air purge hood

Model: IR-WEA Qty:1

\* Calibration checker plate

Model: IR-WEB Qty:1

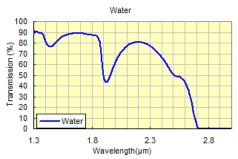
\*\* You can also use fiber type of IRMA2100.

### Installation

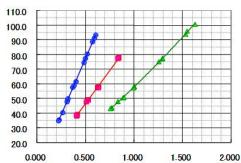
Mount IRMA at the 90° angle to direct the light beam onto the target. To prevent the lens surface from dust or fine particle, apply air purging with filtered instrument air if needed. Use leveling plow (leveler) to level uneven flour powder. Leveled surface can lead to a stable measurement. To keep accurate measurements, we highly recommend cleaning lens AND conducting Zero-Calibration over IR-WEB( calibration mirror ) once every three months.

## **Absorption characteristic**

# Calibration curve



Moisture(water) has a unique infrared absorption spectrum regions. Water absorbs at wavelength of 1.43, 1.94, and 3 micrometers.



Calibration curve is a correlation between moisture determined by customer's reference instrument and IR absorption measured by IRMA.

[Basic sample test for moisture]

- 1. Prepare samples with various moisture content
- 2. Show each sample to IRMA and record absorption level
- 3. As conducting step-2, determine moisture level with your reference instrument
- 4. Put all data points on a X/Y graph and see if there's a correlation Note: Reference instrument may vary depending on the method (by volume or weight).







Liquid cell type



Setting & Display unit



### **Chicago Office**

TEL: (847) 873 - 0378 FAX: (847) 749 - 0148

E-mail: irma@chinoamerica.com

### Los Angeles Office

121 S.Wilke Rd, Ste 226, Arlington Heights, IL 60005 22301 S. Western Ave, Suite 105, Torrance, CA 90501

TEL: (310) 787 - 8899 FAX: (310) 787 - 8898

E-mail: irma@chinoamerica.com

<sup>\*</sup> Download apprication check sheet at. http://www.chinoamerica.com/products/meters/checksheet